



GANESH HOUSING

Q4 FY25

EARNINGS

PRESENTATION

Disclaimer

This presentation is for information purposes only and does not constitute an offer, solicitation or advertisement with respect to the purchase or sale of any security of Ganesh Housing Corporation Limited (the "Company") and no part of it shall form the basis of or be relied upon in connection with any contract or commitment whatsoever. This presentation is not a complete description of the Company. Certain statements in the presentation contain words or phrases that are forward looking statements. All forward-looking statements are subject to risks, uncertainties and assumptions that could cause actual results to differ materially from those contemplated by the relevant forwardlooking statement. Any opinion, estimate or projection herein constitutes a judgment as of the date of this presentation, and there can be no assurance that future results or events will be consistent with any such opinion, estimate or projection. All information contained in this presentation has been prepared solely by the Company. No information contained herein has been independently verified by anyone else. No representation or warranty (express or implied) of any nature is made nor is any responsibility or liability of any kind accepted with respect to the truthfulness, completeness or accuracy of any information, projection, representation or warranty (expressed or implied) or omissions in this presentation. Neither the Company nor anyone else accepts any liability whatsoever for any loss, howsoever, arising from any use or reliance on this presentation or its contents or otherwise arising in connection therewith. The distribution of this document in certain jurisdictions may be restricted by law and persons into whose possession this presentation comes should inform themselves about, and observe, any such restrictions.





Q4 and FY25 Key Financial and Operational Highlights



Revenue

Q4FY25 Revenue decreased 7% YoY to INR 2,591 Mn; FY25 Revenue came in at INR 9,935 Mn, growth of 11% YoY



Net Debt-free for ~3 years and highly confident in maintaining a strong capital structure in the quarters ahead



EBITDA



Q4FY25 EBITDA grew **47% YoY** to INR 2,243 Mn; FY25 EBITDA growth of **29% YoY**

EBITDA margins grew to **86.6%** during Q4FY25 vs **54.4%** in Q4FY24

New Planned Project

Recently added **One Thaltej** with a saleable area



of 1.8 msf, to upcoming commercial project pipeline; currently in the planning stage, with construction set to commence in upcoming

quarter

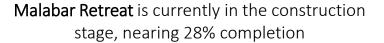
PAT



Q4FY25 PAT grew **46% YoY** to INR 1,649 Mn; FY25 PAT growth of **30% YoY**

PAT margins expanded to **63.6%** in Q4FY25 vs **40.3%** in Q4FY24

Ongoing Project Update



Million Mind Tech Park Phase 1 is currently in the construction stage, nearing 85% completion





Q4 and **FY25** Financial Performance

Particulars (INR Mn)	Q4FY25	Q3FY25	Q4FY24	QoQ (%)	YoY (%)	FY25	FY24	YoY (%)
Revenue	2,591	2,641	2,801	-2%	-7%	9,935	8,989	11%
EBITDA	2,243	2,181	1,524	3%	47%	8,130	6,301	29%
EBITDA Margin (%)	86.6%	82.6%	54.4%	4.0%	32.3%	81.8%	70.1%	11.7%
PBT	2,215	2,153	1,495	3%	48%	8,017	6,197	29%
PAT	1,649	1,608	1,128	3%	46%	5,981	4,607	30%
PAT Margin (%)	63.6%	60.9%	40.3%	2.7%	23.4%	60.2%	51.2%	8.9%
EPS (INR)	19.78	19.29	13.53	3%	46%	71.72	55.25	30%



Ahmedabad: A Key Real Estate Hub in Gujarat



Key Market of Gujarat

Ahmedabad remains Gujarat's real estate nucleus, drawing over 42% of the state's investments. As the gateway to GIFT City and a hub for infrastructure growth, it plays a key role in urban expansion and capital inflows, supported by stateled development initiatives.



Highly Affordable

In 2023, Ahmedabad emerged as the most affordable housing market in India, among its peer metropolitan cities, with an affordability ratio of 23%.





Superior Growth

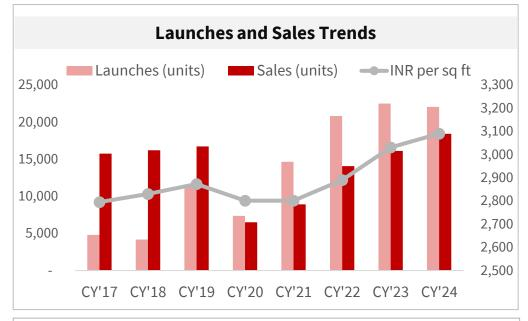
Ahmedabad's real estate market is driven by rising project registrations, robust infrastructure like Metro Phase II, and its proximity to GIFT City. Improved connectivity and strong investment appetite continue to fuel demand for both residential and commercial developments. With property values expected to appreciate by 10-15% annually, Gujarat's real estate market offers high returns on investment.

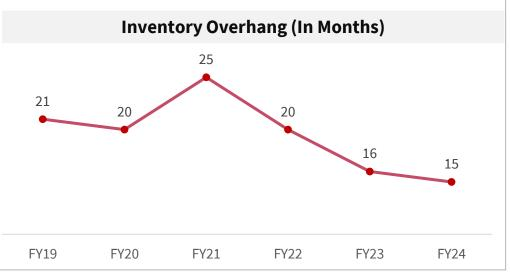


Quality of Living

Ahmedabad ranks among India's top cities for infrastructure and ease of living, consistently recognized for safety, cleanliness, and civic amenities—making it a preferred destination for homebuyers and professionals alike.







What We Have Achieved And What's Next

Particulars	Completed Projects	Ongoing Projects	Planned Projects	
No. of projects	22	2	4	
Type of projects	Residential - 18 Commercial – 4	Residential - 1 Commercial - 1 (Million Minds Phase 1)	Residential — (8 phases) Commercial — (6 phases) Township — (5 phases) Commercial-(1 phase)	
Area in msf	~23	2	30.5	
Actual/Exp. Completion Date	Till now	July'24 – Mar'27	Sep'25 – Sep'35	
Actual/Expected Sales Value (Rs Mn)	~26,800	13,500	~160,000	
Actual/Expected FCF (Rs mn)	~8,400	7,000	~100,000 (includes capitalized value of SEZ commercial projects)	
Names of some key projects	Maple Tree , Maple Trade Centre, Magnet Corporate Park, Malabar County I & II, Sundervan Epitome, Maple County I & II, GCP Business Center, Malabar County III, Malabar Exotica	Million Minds Phase 1, Malabar Retreat	Million Minds Commercial, Million Minds Residential and Township, One Thaltej	



Malabar Retreat: Construction Commenced in Q4FY24












Million Minds (IT SEZ): Landmark Project in High Growing Market


Prime Location

- State of the art, world-class infrastructure facilities on 64 acres of land located at a key location behind Nirma University.
- Easy access from SG Highway and SP Ring Road, within a well-developed area bustling with vibrant commercial activities.

Ahmedabad - Emerging IT Hub

- New business destination with emergence of GIFT city, many global IT and financial companies have already shifted base to Ahmedabad
- Ahmedabad has already become a prominent tech hub along with evolution of thriving start-up ecosystem





Favorable IT & ITeS policy

- Gujarat aspires to be among the top 5 states in India as far as the IT & ITeS industry is concerned
- Special initiatives like financial support for talent upskilling, Employment Generation Incentives, land related incentives, etc. to further boost IT prospects in the state

Key Features

- ☐ Closer proximity to GIFT City (upcoming financial hub) gives SEZ an added advantage
- First venture of **Tishman Speyer (global leading real estate player)** in Ahmedabad market
- ☐ Developing an ecosystem in a phased manner comprising of residential/commercial/retail and hotel developments



Ongoing Project Update - Million Minds (IT SEZ) Phase 1





Expected Completion

March - 2026





Construction Area

1.3 Mn. Sq. Ft.

Leasable Area

0.85 Mn. Sq. Ft.





Estimated Rentals

~INR 72 Crs/Annum

Million Mind Phase 1 – project update of ongoing construction work





Project cost of the first phase will be funded from internal accruals and the company may not have to raise any debt for its construction work

Ongoing Project Update – Million Minds Phase 1 (Site Update)








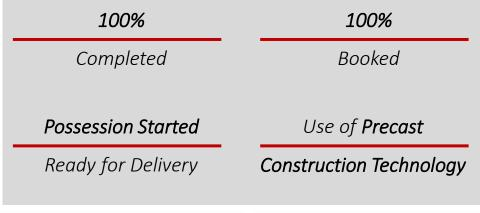




Finished Project Update - Malabar Exotica














Finished Project Update - Malabar County 3







Completed

Delivered

Well Ahead of Time

100%

Booked

Use of **Precast**

Construction Technology







Malabar Exotica: Project Completed 10 Months Ahead of Schedule

Malabar Exotica: Milestones achieved over the course of project construction and execution

June'21



Land of 2 acres identified

July'21



Project launched and construction start

1 months

June'22



Significant progress on civil structure front

12 months

Sep'23



Structure work completed in all towers

16 months

Feb'24



Project completion well ahead of time

5 months



Malabar Exotica became the first residential project awarded national acclaim, recognized as India's top tech structure for 2023 by ICI, endorsed by Hon'ble PM Shri Narendra Modi for innovative precast tech and safety standards.

Malabar County 3: Project Delivered Within 2.5 Years

Malabar County 3: Milestones achieved over the course of project construction and execution

Oct'20



Land of 2 acres identified

Feb'21



Project launched and construction start

4 months

Feb'22



Significant progress on civil structure front

12 months

Sep'22



Structure work completed in all towers

7 months

Feb'23



Project completion well ahead of time

5 months



Creating Landmarks - Lalita Govind Udyan, Exquisite Sanctuary Spread Across 8 Acres





- Inaugurated by Shri Amit Shah, Hon'ble Union Home
 Minister and Shri Bhupendra Patel, Hon'ble Chief
 Minister of Gujarat on 30th Sep'23.
- The facility is located behind Nirma University, just besides GHCL's residential project Malabar Exotica and Malabar County 3; within 1km radius from ongoing Million Minds (IT-SEZ) Project







Lalita Govind Udyan: Key Features

Garden Oasis: Encompassing 32,385 square meters

Tranquil Lake: Serene lake brimming with **5 crore litres of crystal-clear water**, a calming focal point to reconnect with nature.

Miyawaki Plantation: 40,000 trees grown through the Miyawaki Plantation technique, enhancing garden's beauty and ensuring environmental sustainability.

Meandering Path: Diverse flora and fauna along the 1100-meter winding path, perfect for leisurely strolls and immersive nature experiences.

Recreational Facilities such as walkways, a jogging track, a cafeteria, a viewing deck, yoga and meditation spaces, and a convenient drive-thru lane for a seamless experience.







Snapshot: A Leading Real Estate Developer in Gujarat



Premium Ahmedabad focused developer with strong & differentiated brand that allows leadership position



Proven ability to predict growth areas and establish presence ahead of the curve; have more than 500 acres of developable land fold in our hands



What sets us apart – transparency, trust, location & planning, value proposition and delivery



Execution Excellence: Delivered 23msf of residential and commercial real estate in Ahmedabad till date



Balance Sheet Strengthened: Reduced debt by INR 6,500 Mn since FY19 and maintained a net debt-free status for more than last 11 quarters.



Way forward: Target of developing ~33 msf of Infrastructure and special projects like Million Minds (IT-SEZ), township etc. in next few years with total sales value of ~INR 173,400 Mn



Vision and Mission

VISION

"To be the most trusted, transparent, and admired real estate developer"

MISSION

"To continuously innovate and use the latest technology to provide high-quality spaces to our customers"

"To set up and build standard processes to establish transparency and gain customer trust"



Our Journey So Far

Early Phase & IPO (1991 - 2004)

- Incorporated in June 1991.
- Raised INR 21mn through IPO in 1993.
- Amalgamation with another listed group company in 1998.
- Started Real estate development business (1999)

Fund Raising (2004 - 2009)

- Bonus issue 2:1 (2006)
- NSE listing in 2007.
- Qualified Institutional Placement (QIP) in 2007 of INR 2,275mn @ INR 325/share.
- Crossed INR 1,000mn Turnover (2008)
- ISO and OHAS certification received
- Delivered 15 msf
- Amalgamation with 5 group companies in 2007.

Robust Execution (2009 - 2014)

- Delivered 17 msf.
- Turnover of more than INR 2,000mn and PAT of INR 500mn (2012)
- Net worth INR 500mn (2010)
- CREDAI Real Estate Award 2012 for MAHALAYA-II, Best Individual Dwelling Row House
- GIHED Award for GCP
 Business Center, Ahmedabad
 – Best Commercial Project
 2013

Scaling Up (2014 - 2020)

- Highest ever cash flow of INR 2,800 Mn; crossed turnover of INR 3,000 Mn (2016); delivered 22 msf (2019)
- Bonus issue 1:2 (2016)
- CREDAI CSR award 2015 for Public Awareness; CNBC award for Best Residential Project (MID) for Malabar County 2016.
- ABP Asmita Award for Best Brand-Real Estate 2019; Realtors Award 2020 for Real Estate Awareness & Education

Creating a New High (2021 Onwards)

- Achieved higher ever Revenue of INR 8,989 Mn and PAT of INR 4,607 Mn in FY24
- Maintained a net debt-free status for more than last 11 quarters
- First IT SEZ project under development; Robust Project Pipeline of ~33msf over the next decade
- Malabar Exotica: First
 residential project awarded
 national acclaim, recognized
 as India's top tech structure
 for 2023 by ICI, endorsed by
 Hon'ble PM Shri Narendra
 Modi for innovative precast
 tech and safety standards.
- Enhancing brand strength through strategic partnerships with global players like Tishman Speyer



Well Established Brand; Strong Transparency

- ✓ Ganesh Housing Corporation Limited ('GHCL') is the flagship company of Ganesh Group; listed since 1993
- ✓ Leading residential developer across mid and higher income segment; Enviable track record of identifying several high potential locations and converting them into prime locations
- ✓ Has one of the largest developable land bank in the Ahmedabad 500 acres of land in prominent and potential growth areas of Ahmedabad
- ✓ Deep understanding of this market and its regulations, strong relations with local supply chain, and ready access to highly skilled contract workers, makes us a top player in the region
- ✓ Expanding presence in commercial, retail and township format
- ✓ Consistent transparency from registration to property delivery



Proven Execution Track Record

Maple Tree: Speed of execution to enhance shareholder value

Feb'15



Land of ~ 10 acres identified

Apr'15



Project launched and construction start

2 month

Apr'16



Significant progress made in less than one year

12 months

Apr'17



Construction work completed in two towers

12 months

Jan'19



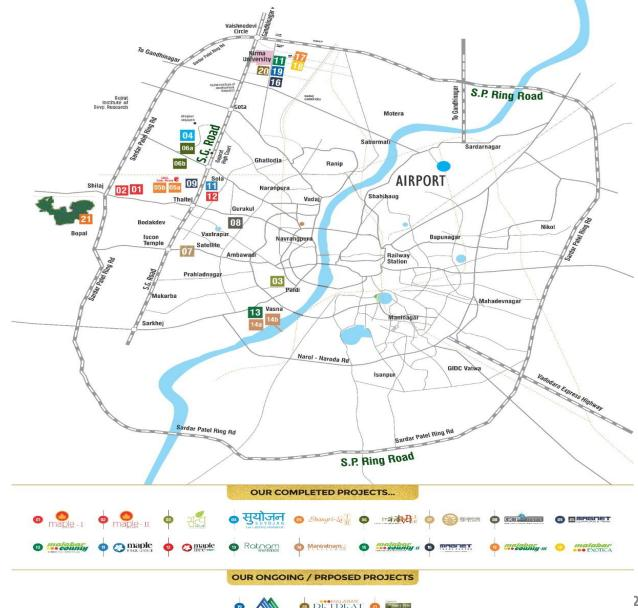
Completion

22 months



Significant Land Reserves for Future Growth

- ✓ ~500 acres of land reserves in strategic locations across Ahmedabad
- √ 36-40 msf of development potential
- ✓ Ability to take advantage of favourable market conditions by launching projects quickly without having to acquire land
- ✓ Rationalize land reserves in areas with limited potential and selectively replenish reserves in strategic locations





What Sets Us Apart







Transparent and Trustworthy

Strategic Project Locations



Top Quality Infrastructure and Amenities



Strong Brand Equity & Superior Reputation



Innovative Planning









Use of Technology – I-homes, Home Automation etc





Focused on Deleveraging



Strong Leadership Team

O1 Dipak Kumar P
Associated with leading the land govt. liasoning for

Dipak Kumar Patel - ChairmanAssociated with GHCL since 1991;
leading the land related matters and govt. liasoning for the group

02

Shekhar Patel - MD & CEO

Veteran with an experience of over 26 years; leading day to day management of the company; associated with GHCL since 1994



Rajendra Shah - CFO

CA & ICWA with an experience of over 25 years; associated with GHCL from 2017

04

Pankaj Teraiya – President (Projects)

BE Civil with an experience of over 28 years; associated with GHCL since 1994



Viren Mehta – President (Sales & Marketing)

Master of Commerce (Marketing & Management) from MS University; associated with GHCL for 4 months



Rajendra Patel - President (Treasury)

Veteran with an experience of 45 years in real estate; with GHCL from 1976



Aman Mehta – President (Liasoning & Corporate Affairs)

B.Com with an experience of 25 years; associated with GHCL since 2019



Vijay Lalaji – President (Legal & Secretarial)

B. Com, LLB & FCS with an experience of 39 years; associated with GHCL from 1995

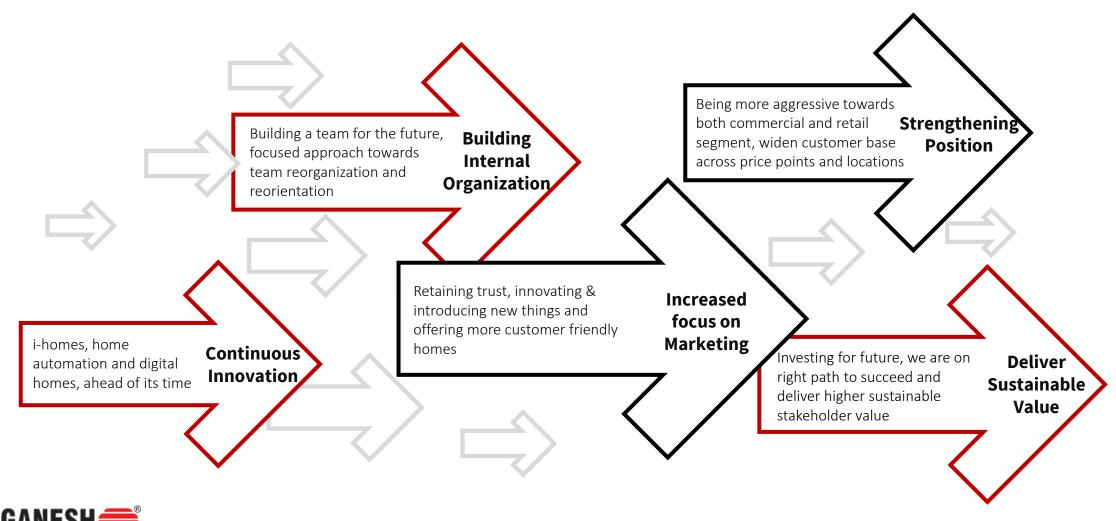


Neeraj Kalawatia - Vice President (Finance)

CA, ICWA & IIM Calcutta alumni with an experience of over 21 years; associated with GHCL from 2015



Strategic Priorities





Way Forward: Plan, Prepare and Proceed





Sustainable growth and value creation for all the stakeholders





Plan

Factoring in the opportunities and assessing the risks of planning our next step of launching new residential & commercial projects

Prepare

This is what drives our everyday strategy; prepare for come what may. With varied bullet-proof strategizing, our confidence and momentum come as a natural product.

Proceed

Proceed with a larger, more efficient, and collective group. The recent consolidation has ensured creation of a larger combined entity, and synergies in the businesses besides economies of scale.



Consolidated Income Statement (Historical)

Particulars (INR mn)	FY25	FY24	FY23	FY22	FY21	FY20
Revenue	9,935	8,989	6,208	3,849	1,820	2,773
EBITDA	8,130	6,301	2,563	1,355	(377)	(504)
EBITDA (%)	81.8%	70.1%	41.3%	35.2%	(20.7%)	(18.2%)
Depreciation	74	66	27	20	17	21
EBIT	8,056	6,235	2,535	1,335	(394)	(525)
Interest	38	37	134	363	748	799
PBT	8,017	6,197	2,401	972	(1,142)	(1,324)
PAT	5,981	4,607	1,022	706	(1,053)	(1,196)
PAT Margin (%)	60.2%	51.2%	16.5%	18.3%	(57.8%)	(43.1%)
EPS (INR)	71.72	55.25	12.00	12.47	(21.38)	(24.39)



Balance Sheet (Historical)

Particulars (INR mn)	FY25	FY24	FY23	FY22	FY21	FY20
Equity Share Capital	834	834	834	834	492	492
Reserves & Surplus	19,732	14,669	10,262	7,064	4,528	5,750
Minority Interest	-	-	683	870	871	931
Shareholder's Equity	20,566	15,503	11,779	8,768	5,891	7,173
Borrowings	274	260	36	1,377	3,393	4,944
Other Liabilities	2,543	1,928	2,371	1,649	2,028	1,600
Total Liabilities & Equity	23,383	17,691	14,185	11,794	11,312	13,717
Net Fixed Assets	7,953	5,860	2,824	2,078	2,078	2,254
Other Non - Current Assets & Advances	24	89	165	3,956	1,058	990
Current Assets	15,407	11,741	11,197	5,760	8,176	10,473
Total Assets	23,383	17,691	14,185	11,794	11,312	13,717



Cash Flows and Ratios (Historical)

Particulars (INR mn)	FY25	FY24	FY23	FY22	FY21	FY20		
Operating Cash Flow excl. WC	7,793	6,232	2,480	1,341	(658)	(663)		
Working Capital Changes	(3,694)	146	(2,173)	(931)	1,980	1,890		
Investment Activities	(3,888)	(4,886)	2,782	394	434	531		
Financing Activities	(942)	(2,437)	14	(852)	(1,726)	(2,022)		
Ratios								
Debt/Equity (x)	Nil	Nil	Nil	0.2	0.68	0.79		
Net Debt/Equity (x)	Nil	Nil	Nil	0.16	0.64	0.77		
RoE (%)	29.08%	29.72%	9.21%	8.94%	(20.97%)	(19.16%)		
RoCE (%)	38.68%	39.56%	21.37%	13.97%	(4.79%)	(4.93%)		
BVPS	246.63	185.91	133.06	94.70	101.98	126.80		



